

SP2+ sensorProbe2+





AKCess Pro Server Software Free with all AKCP hardware

Take control of your data center power distribution, sensor monitoring, access control and security cameras. All from a single piece of software.

Create custom maps of data rooms. Overlay power outlets, environmental sensors, access points and security cameras.

Deploy a hierarchy of redundant notifications using SMS, Email or relay actions to trigger corrective action. Monitor cabinet security and record video events of unauthorized cabinet entry attempts and more...

Download AKCess Pro Server

SP2+ sensorProbe2+

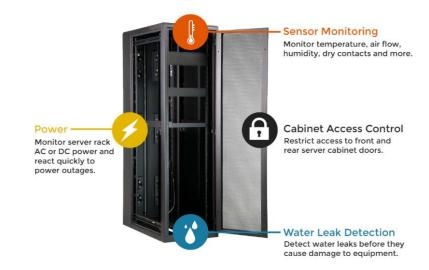
SP2+ is a complete redesign of the world's best-selling environmental monitoring platform 3 years in the making with all new hardware and software.

We've combined the low cost and simplicity of use of the SP2 along with many advanced features of our securityProbe platform.

- IP based, supports all major communications protocols
- Supports new Thermal Map Sensors
- Thermal Map combines 4 sensors into one sensor port on the SP2+
- Use the Thermal Map sensors to find hot spots in your data center
- Send SNMP Trap and Email Notifications (and more...)
- Supports 4 Intelligent Sensors, up to 20 Dry Contact Inputs
- User configurable sensor thresholds

Environmental monitoring (sensors sold separately)

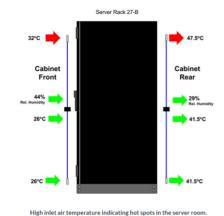
- Monitor temperature, humidity, air flow, dry contacts and more...
- Sensors and Access Control devices SNMP addressable
- Monitor up to 4 rack air inlets using the Thermal Map Sensors, providing run time analyses, lower energy costs and prevent downtime
- Features SNMPv3, HTTPS and Encrypted Email

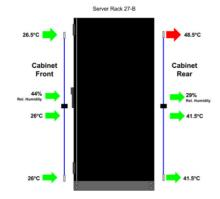


Thermal Map Sensors – (sensor sold separately)

The Thermal Map combines 4 sensors into one sensor port on the SP2+. Specially designed to monitor the air entering and leaving computer racks

- Monitor up to 4 rack air inlets per SP2+ using the Thermal Map Sensors, providing run time analyses, lowering energy costs and preventing downtime
- Monitor the critical cooling capacity within computer racks in real time with the SP2+ & Thermal Map Sensors
- Use the Thermal Map sensors to locate and track hot spots in your data center





Thermal Map showing a critical alert status on the exit air temperature.

Additional standard features include:

- Use the built in 'Continuous Time' feature to eliminate false alerts and notifications
- 100MB Full Duplex Ethernet port & low-power operating mode
- Intelligent Sensor connectivity environmental, power, security and specialized
- No data loss during network outages
- Integrates with existing network management systems
- Works over Ethernet and Cellular Networks
- Notification suites for automating corrective actions
- Power cycle remotely via software and hardware relays
- Trigger recording events based on sensor threshold changes such as High Warning, High Critical, No Voltage, Water leaks and more...
- Seamless integration with AKCP's AKCess Pro Server Central Management Software

Optional features:

- Trigger recording events based on sensor threshold changes such as access granted, cabinet open, held open and more...
- On-board cellular modem with external antenna
- Configuration to change 1 sensor port into an expansion port
- SNMPv3
- VPN
- 5 Dry Contact inputs or outputs per sensor port



Technical Specifications

Dimension Size : 4.5" x 2.5" x 1.25"

Weight: 0.3 Kg

RJ-45 Ports 4 RJ-45 Ports for connecting AKCess Pro Sensors

Up to 20 Dry Contact Inputs Optional RJ-45 Expansion Port

Mounting Ou rack-mount, or hanging

Compatible with AKCP's DIN Clips

Power Requirements Voltage: 12 VDC, 2Amp

Voltage: 12 VDC, 1Amp (for the basic version)

Status Indication LED indication for power

LED for network connectivity

LED for sensor online and threshold status

Components Manufactured using highly integrated, low power surface mount technology to ensure long

term reliability.

AKCP STM32F4 MCU 8 MB to 16MB Flash Memory

Operating Environment Temperature : Min. -35° C - Max.80° C

Humidity: Min. 20% - Max. 80% (Non-Condensing)

MTBF 1,400,000 Hours

Inputs 4x RJ-45 Sensor Ports for connecting AKCess Pro sensors*

1x RJ45 Ethernet 10/100

* 1 sensor port can be used as expansion port (on SP2+X version)

Outputs Configurable output signals (0VDC/5VDC) on any of the 4 RJ-45 sensor ports

Optional Expansion

Capabilities

See above * 1 sensor port can be used as expansion port (on SP2+X version)

Maximum Number of

Users

10,000 users. 100 users default.



www.systemtech.se

Tel: 013-35 70 30 sales@systemtech.se

Linnégatan 14 • 582 25 LINKÖPING